# 5" PanelRail®

# PERFORATED CLADDING ATTACHMENT RAIL



125 Series

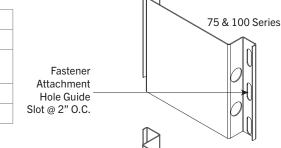
150 Series

# **APPLICATION**

The PanelRail® can be installed vertically or horizontally, however both legs must be secured to the back-up wall. Façade panels may be directly attached, or indirectly attached via secondary rails or clips. Maximum supported weight and wind pressures will vary depending upon the spacing of the rail and type of back-up wall to which they attach.

#### 5" PANELRAIL PROPERTIES

Series		75	100	125	150	175
Depth		0.75"	1.00"	1.25"	1.50"	1.75"
Net Free Area (Ventilation)		14.70%	22.10%	31.40%	26.20%	22.40%
Weight (lbs/ft)	18-GA	1.25	1.33	1.40	1.48	1.55
	16-GA	1.65	1.75	1.85	1.94	2.04



Typical Outward Front Face

# **MATERIAL PROPERTIES & OPTIONS**

Material Type		ASTM A1046 ZM40 Steel or 304 Stainless Steel*	
Design Steel	18-GA	0.0484 inches	
Thickness	16-GA	0.0579 inches	
Min. Steel	18-GA	0.046 inches	
Thickness	16-GA	0.055 inches	
Yield S	Stress, Fy	50 ksi	
Available	Finishes	Standard Mill or Black PVDF	
Standar	d Length	96 inches (75 series is 96 or 120 inches)	

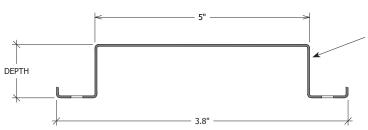
Properties are for ZM40 steel products only, contact KWS for stainless steel.

All dimensions & weights are nominal.

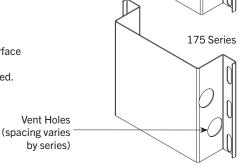
Black coated components are only coated on one side; opposite side is primed.

Contact KWS to confirm availability - most standard items will ship within three weeks (quantity dependent). See system specific guide details for further information on design, detailing and installation.

### PRODUCT SPECIFICATIONS



Typical black surface if black coated material is ordered.



# **DISCLAIMER**

NO EXPRESS WARRANTIES ARE GIVEN EXCEPT FOR ANY APPLICABLE WRITTEN WARRANTIES SPECIFICALLY PROVIDED BY KNIGHT WALL SYSTEMS. ALL IMPLIED WARRANTIES INCLUDING THOSE OF MERCHANTABILITY AND FITNESS FOR A PARTICULAR PURPOSE ARE EXPRESSLY EXCLUDED. No freedom from any patent owned by Knight Wall Systems or others is to be inferred. Because use conditions and applicable laws may differ from one location to another and may change with time, Customer is responsible for determining whether products and the information in this document are appropriate for Customer's use. They are not guaranteed in any way by the Knight Wall Systems, Inc. since building design, engineering, and construction, including workmanship and materials are beyond the control of the manufacturer. The information provided here is subject to change without notice.

All content included on this document is and shall continue to be the property of Knight Wall Systems, Inc. or its content suppliers, and is protected under applicable copyright, trademark, and other proprietary rights. ANKIT, CI, CI-GIRT, KNIGHT WALL SYSTEMS, the Knight Wall Systems design mark, MFI, PANELRAIL, THERMABRACKET, THERMASTOP, THERMAZEE, and FORMED TO PROTECT WHAT MATTERS MOST are trademarks of Knight Wall Systems, Inc. US Patent Nos. 8429866, 8973334, 9677268, 9732518, 98526655, D963894, 11299891, 11286676, and others are registered and pending patents of Knight Wall Systems, Inc. These lists are not exhaustive and Knight Wall Systems, Inc. does not waive its rights in regard to other intellectual property not listed.



<sup>\*</sup>Asterisk identifies non-standard items - availability & additional cost vary.